


OSIF 2.0: SDG Indicators Ready Reckoner

Co-operation Department



Planning & Convergence Department
Government of Odisha

OSIF 2.0: SDG Indicators Ready Reckoner

Abstract

Co-operation Department



Goal	1 MOVERTY 小本音音	2 HUNGER	8 BECENT WORK AND ECONOMIC GROWTH	9 INDUSTRY INDUSTRIE	10 REQUARTES	12 RESPONSIBLE CONSUMPTION AND PRODUCTION	16 PEACE, AUSTRON AND STRONG INSTRUMENS	17 PARTHUBSHIPS FOR THE GOALS
No. of Targets	3	3	5	3	3	2	1	1
No. of Indicators	3	3	7	3	4	2	2	1

OSIF 2.0: SDG Indicators Ready Reckoner

© Copyright 2023 Government of Odisha

Published by

Planning & Convergence Department Government of Odisha

All rights reserved. No part of this publication may be reproduced, stored or transmitted in any format by any means without the prior permission of the Government of Odisha

Prepared by

SDG Cell, Planning & Convergence Department Government of Odisha, Bhubaneswar

End poverty in all its forms everywhere




Target/ Indicator No.	OSIF Indicator	Type of Indicator	Data Source	Periodicity	Lead Department(s)	Aligned Department(s)		
1.1	By 2030, eradicate extreme poverty for all people everywhere, currently measured as people living on less than \$1.25 a day							
1.1.1	Percentage of population living below the poverty line	ос	NITI Aayog (Tendulkar Committee Estimates, 2013)	Non- periodic	All Departments	P&C (DE&S)		
1.a	Ensure significant mobilization of resources from a variety of sources, including through enhanced development cooperation, in order to provide adequate and predictable means for developing countries, in particular least developed countries, to implement programmes and policies to end poverty in all its dimensions							
1.a.1.s	Proportion of expenditure made under Goal 1 of SDG Budget to total state government expenditure	ОР	State Budget	Annual	Finance	All Departments		
1.b	Create sound policy frameworks at the national, regional and international levels, based on pro-poor and gender-sensitive development strategies, to support accelerated investment in poverty eradication actions							
1.b.1	Proportion of expenditure made under Gender Budget to total state government expenditure	OP	State Budget	Annual	Finance W&CD	All Departments		

End hunger, achieve food security and improved nutrition and promote sustainable agriculture



Target/ Indicator No.	OSIF Indicator	Type of Indicator	Data Source	Periodicity	Lead Department(s)	Aligned Department(s)		
2.1	By 2030, end hunger and ensure access by all people, in particular the poor and people in vulnerable situations, including infants, to safe, nutritious and sufficient food all year round							
2.1.1	Percentage of beneficiaries covered under National Food Security Act (NFSA)/State Food Security Scheme (SFSS) to the total population	ОР	NFSA / SFSS- Scheme Data	Annual	FS&CW	Co-operation		
2.4	By 2030, ensure sustainable food production systems and implement resilient agricultural practices that increase productivity and production, that help maintain ecosystems, that strengthen capacity for adaptation to climate change, extreme weather, drought, flooding and other disasters and that progressively improve land and soil quality							
2.4.5.s	Percentage of farmers covered by any farm insurance scheme	OP	PMFBY- Scheme Data	Annual	A&FE Co-operation			
2.c	.c Adopt measures to ensure the proper functioning of food commodity markets and their derivatives and facilitate timely access to market information, including on food reserves, in order to help limit extreme food price volatility							
2.c.1	Percentage of Regulated Market Committees (RMC) linked with National Agriculture Market (e-NAM) portal	ОР	e-NAM - Scheme Data	Annual	Co-operation	A&FE FS&CW		

Promote sustained, inclusive and sustainable economic growth, full and productive employment and decent work for all



Target/ Indicator No.	OSIF Indicator	Type of Indicator	Data Source	Periodicity	Lead Department(s)	Aligned Department(s)	
8.1	Sustain per capita economic grown percent gross domestic product gr					at least 7	
8.1.1	Annual growth rate of Gross State Domestic Product (GSDP) (adjusted to price changes) per capita	ос	State Income Division - DE&S	Annual	All Departments	P&C (DE&S)	
8.2	Achieve higher levels of economic including through a focus on high v	•		•	cal upgrading ar	d innovation,	
8.2.1	Annual growth rate of Gross State Domestic Product (GSDP) per employed person	ос	State Income Division - DE&S	Annual	All Departments	P&C (DE&S)	
8.2.4.s	Annual growth in services sector	ОС	State Income Division - DE&S	Annual	All Departments	P&C (DE&S)	
8.3	Promote development-oriented policies that support productive activities, decent job creation, entrepreneurship, creativity and innovation, and encourage the formalization and growth of micro-, small- and medium-sized enterprises, including through access to financial services						
8.3.1	Percentage of workers engaged in informal sector (proprietary and partnership) enterprises among workers engaged in non-agriculture sector	ос	Periodic Labour Force Survey (PLFS)	Annual	L&ESI All Departments	P&C (DE&S)	
8.5	By 2030, achieve full and production people and persons with disabilities				and men, includi	ng for young	
8.5.1	Unemployment rate	ос	Periodic Labour Force Survey (PLFS)	Annual	All Departments	P&C (DE&S)	
8.5.2	Worker Population Ratio (WPR) among male and female	ос	Periodic Labour Force Survey (PLFS)	Annual	All Departments	P&C (DE&S)	
8.6	By 2020, substantially reduce the p	proportion of ye	outh not in emplo	oyment, educatio	on or training		
8.6.1	Unemployment rate for youth (15-29 years)	ос	Periodic Labour Force Survey (PLFS)	Annual	All Departments	P&C (DE&S)	

Build resilient infrastructure, promote inclusive and sustainable industrialization and foster innovation



Target/ Indicator No.	OSIF Indicator	Type of Indicator	Data Source	Periodicity	Lead Department(s)	Aligned Department(s)		
9.5	Enhance scientific research, upgrade the technological capabilities of industrial sectors in all countries, in particular developing countries, including, by 2030, encouraging innovation and substantially increasing the number of research and development workers per 1 million people and public and private research and development spending							
9.5.3	Number of patents granted per 1,00,000 population	ос	Department Data	Annual	S&T Industries MSME HT&H SD&TE All Departments			
9.a	Facilitate sustainable and resilient infrastructure development in developing countries through enhanced financial, technological and technical support to African countries, least developed countries, landlocked developing countries and small island developing States							
9.a.1.s	Percentage of capital outlay on infrastructure development to total state government expenditure	ОР	State Budget	Annual	Finance All Departments			
9.b	Support domestic technology development, research and innovation in developing countries, including by ensuring a conducive policy environment for, inter alia, industrial diversification and value addition to commodities							
9.b.1.s	Percentage of Micro, Small & Medium Enterprises (MSMEs) assisted/incentivised for diversification, modernization and bringing-in new technology	ОР	Department Data	Annual	MSME All Departments			

Reduce inequality within and among countries



Target/ Indicator No.	OSIF Indicator	Type of Indicator	Data Source	Periodicity	Lead Department(s)	Aligned Department(s)		
10.1	By 2030, progressively achieve and sustain income growth of the bottom 40 per cent of the population at a rate higher than the national average							
10.1.1	Growth rate of household expenditure per capita among the bottom 40 percent of the population	ос	National Sample Survey- Monthly Per Capita Consumer Expenditure (NSS- MPCE)	Non- Periodic	All Departments	P&C (DE&S)		
10.1.2.s	Palma ratio of household expenditure	ос	National Sample Survey- Monthly Per Capita Consumer Expenditure (NSS- MPCE)	Non- Periodic	All Departments	P&C (DE&S)		

Target/ Indicator No.	OSIF Indicator	Type of Indicator	Data Source	Periodicity	Lead Department(s)	Aligned Department(s)		
10.3	Ensure equal opportunity and reduce inequalities of outcome, including by eliminating discriminatory laws, policies and practices and promoting appropriate legislation, policies and action in this regard							
10.3.1	Unemployment rate among SCs and STs	ОС	Periodic Labour Force Survey (PLFS)	Annual	All Departments	ST&SC Devt. P&C (DE&S)		
10.4	Adopt policies, especially fiscal, wage and social protection policies, and progressively achieve greater equality							
10.4.1.s	Percentage of expenditure incurred for the welfare of SCs and STs	ОР	State Budget	Annual	ST&SC Devt. Finance All Departments			

Ensure sustainable consumption and production patterns



Target/ Indicator No.	OSIF Indicator	Type of Indicator	Data Source	Periodicity	Lead Department(s)	Aligned Department(s)	
12.3	By 2030, halve per capita global food waste at the retail and consumer levels and reduce food losses along production and supply chains, including post-harvest losses						
12.3.1	Post-harvest storage and distribution losses of central/ states pool stocks of rice	ос	Paddy Procurement Automation System (P-PAS)	Annual	FS&CW A&FE	Co-operation	
12.7	Promote public procurement pract	ices that are s	ustainable, in acc	cordance with no	ational policies a	nd priorities	
12.7.1.s	Percentage of annual value of goods and services procured by state government departments/ agencies from Micro, Small & Medium Enterprises (MSMEs) located in the state	ОР	Department Data	Annual	MSME	All Departments	

Promote peaceful and inclusive societies for sustainable development, provide access to justice for all and build effective, accountable and inclusive institutions at all levels




Target/ Indicator No.	OSIF Indicator	Type of Indicator	Data Source	Periodicity	Lead Department(s)	Aligned Department(s)
16.6	Develop effective, accountable and transparent institutions at all levels					
16.6.1.s	Percentage of services delivered end to end online against total services provided under Odisha Right to Public Services Act, 2012 etc.	ос	Odisha Right to Public Services Act (ORTPSA)/ Department Data	Real time	All Departments	GA&PG


Target/ Indicator No.	OSIF Indicator	Type of Indicator	Data Source	Periodicity	Lead Department(s)	Aligned Department(s)
16.6.3.s	Percentage of services delivered against applications received within stipulated time frame under Odisha Right to Public Services Act, 2012 etc.	ос	Odisha Right to Public Services Act (ORTPSA)/ Department Data	Real time	All Departments	GA&PG


Strengthen the means of implementation and revitalize the global partnership for sustainable Development





Target/ Indicator No.	OSIF Indicator	Type of Indicator	Data Source	Periodicity	Lead Department(s)	Aligned Department(s)
17.1	Strengthen domestic resource mobilization, including through international support to developing countries, to improve domestic capacity for tax and other revenue collection					
17.1.1	Total government revenue as a percentage of Gross State Domestic Product (GSDP)	ОР	State Income Division - DE&S/ State Budget	Annual	Finance	All Departments













Planning & Convergence Department,
Government of Odisha