

OSIF 2.0: SDG Indicators Ready Reckoner

Food Supply & Consumer Welfare Department



Planning & Convergence Department Government of Odisha

OSIF 2.0: SDG Indicators Ready Reckoner

Abstract

Food Supply & Consumer Welfare Department



Goal	1 ^{ng} ∕nt¥†rt¥	2 ZERD HUNGER	7 AFFORDABLE AND GLEAN ENERGY	8 ECCNTWORK AND ECONOMIC GROWTH	9 NOUSTRY, INNOVATION AND INFRASTRUCTURE	10 REDUCED INFOUALITIES	11 SUSTAINABLE CITIES	12 RESPONSIBLE CONSUMPTION AND PRODUCTION	16 PEACE, JUSTICE AND STRONG INSTITUTIONS	17 PARTINERSHIPS FOR THE ROALS
No. of Targets	5	4	1	6	3	4	1	3	1	1
No. of Indicators	5	8	1	8	3	5	1	4	2	1

OSIF 2.0: SDG Indicators Ready Reckoner

© Copyright 2023 Government of Odisha

Published by Planning & Convergence Department Government of Odisha

All rights reserved. No part of this publication may be reproduced, stored or transmitted in any format by any means without the prior permission of the Government of Odisha

Prepared by

SDG Cell, Planning & Convergence Department Government of Odisha, Bhubaneswar

End poverty in all its forms everywhere



Target/ Indicator No.	OSIF Indicator	Type of Indicator	Data Source	Periodicity	Lead Department(s)	Aligned Department(s)		
1.1	By 2030, eradicate extreme povert \$1.25 a day	y for all people	e everywhere, cu	rrently measured	l as people living) on less than		
1.1.1	Percentage of population living below the poverty line	OC	NITI Aayog (Tendulkar Committee Estimates, 2013)	Non- periodic	All Departments	P&C (DE&S)		
1.2	By 2030, reduce at least by half the dimensions according to national c	• •	men, women an	d children of all o	ages living in pov	verty in all its		
1.2.1.s	Percentage of population who are multidimensionally poor as per National Multidimensional Poverty Index (MPI) Report	oc	NITI Aayog (MPI Report)	Non- periodic	H&FW W&CD ST&SC Devt FS&CW S&ME PR&DW H&UD Energy Finance	P&C (DE&S)		
1.4	By 2030, ensure that all men and w economic resources, as well as acc property, inheritance, natural resou	ess to basic ser	vices, ownership	and control ove	r land and other	forms of		
1.4.4	Percentage of households using clean fuel (Electricity, LPG, Natural gas, Bio gas) for cooking	ос	National Family Health Survey (NFHS)	3 years	FS&CW Energy			
1.a	Ensure significant mobilization of re cooperation, in order to provide ac developed countries, to implement	lequate and p	redictable mean	s for developing	countries, in par	•		
1.a.1.s	Proportion of expenditure made under Goal 1 of SDG Budget to total state government expenditure	OP	State Budget	Annual	Finance	All Departments		
1.b	Create sound policy frameworks at gender-sensitive development stro	-	-					
1.b.1	Proportion of expenditure made under Gender Budget to total state government expenditure	OP	State Budget	Annual	Finance W&CD	All Departments		
	2 ZERO HUNGER							

End hunger, achieve food security and improved nutrition and promote sustainable agriculture

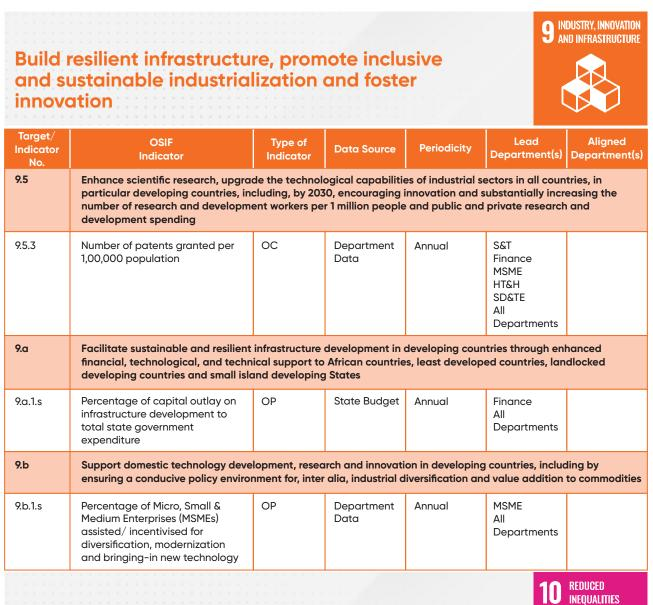
Target/ Indicator No.	OSIF Indicator	Type of Indicator	Data Source	Periodicity	Lead Department(s)	Aligned Department(s)		
2.1		By 2030, end hunger and ensure access by all people, in particular the poor and people in vulnerable situations, including infants, to safe, nutritious and sufficient food all year round						
2.1.1	Percentage of beneficiaries covered under National Food Security Act (NFSA)/ State Food Security Scheme (SFSS) to the total population	OP	NFSA/SFSS- Scheme Data	Annual	FS&CW	Co-operation		

{{{

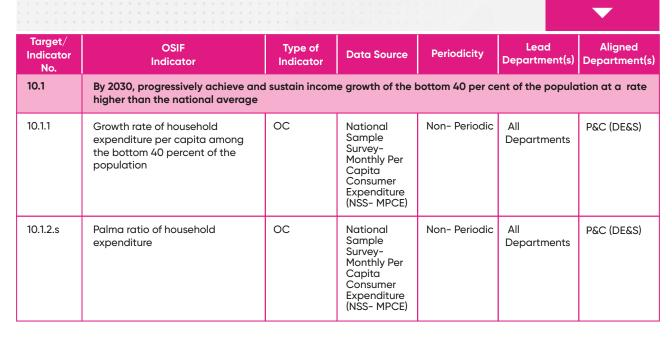
Target/ Indicator No.	OSIF Indicator	Type of Indicator	Data Source	Periodicity	Lead Department(s)	Aligned Department(s)
2.2	By 2030, end all forms of malnutrit and wasting in children under 5 ye lactating women and older persor	ars of age, and				
2.2.1	Percentage of children under 5 years who are stunted	oc	National Family Health Survey (NFHS)	3 years	W&CD H&FW	FS&CW ST&SC Devt. H&UD
2.2.2	Percentage of children under 5 years who are wasted	ос	National Family Health Survey (NFHS)	3 years	W&CD H&FW	FS&CW ST&SC Devt. H&UD
2.2.3	Percentage of children under 5 years who are underweight	oc	National Family Health Survey (NFHS)	3 years	W&CD H&FW	FS&CW ST&SC Devt. H&UD
2.2.4	Percentage of pregnant women aged 15 - 49 years who are anaemic (Hb<11.0 g/dl)	ос	National Family Health Survey (NFHS)	3 years	W&CD H&FW	FS&CW
2.3	By 2030, double the agricultural p women, indigenous peoples, famil access to land, other productive re opportunities for value addition a	y farmers, past esources and ir	toralists and fishe nputs, knowledge	rs, including th	ough secure and	
2.3.10.s	Percentage of paddy procured under Minimum Support Price (MSP) to total paddy produced	OP	P-PAS	Annual	FS&CW A&FE	
2.3.11.s	Percentage of millets procured under Minimum Support Price (MSP) to total millets produced	OP	M-PAS	Annual	FS&CW A&FE	
2.c	Adopt measures to ensure the pro timely access to market information					
2.c.1	Percentage of Regulated Market Committees (RMC) linked with National Agriculture Market (e-NAM) portal	OP	e-NAM – Scheme Data	Annual	Co-operation	A&FE FS&CW
	e access to affordat nodern energy for al		ble, susto	iinable,		FFORDABLE AND Clean Energy

Target/ Indicator No.	OSIF Indicator	Type of Indicator	Data Source	Periodicity	Lead Department(s)	Aligned Department(s)
7.1	By 2030, ensure universal access to	o affordable, re	liable and mode	rn energy service	es	
7.1.3	Percentage of households using clean fuel (Electricity, LPG, Natural Gas, Biogas) for cooking (Repeat from 1.4.4)	oc	National Family Health Survey (NFHS)	3 years	FS&CW Energy	

econo	ote sustained, inclus omic growth, full and ecent work for all				0	DECENT WORK AND CONOMIC GROWTH	
Target/ Indicator No.	OSIF Indicator	Type of Indicator	Data Source	Periodicity	Lead Department(s)	Aligned Department(s	
8.1	Sustain per capita economic growt 7 percent gross domestic product g					at least	
8.1.1	Annual growth rate of Gross State Domestic Product (GSDP) (adjusted to price changes) per capita	ос	State Income Division – DE&S	Annual	All Departments	P&C (DE&S)	
8.2	Achieve higher levels of economic including through a focus on high-				cal upgrading ar	nd innovation,	
8.2.1	Annual growth rate of Gross State Domestic Product (GSDP) per employed person	oc	State Income Division – DE&S	Annual	All Departments	P&C (DE&S)	
8.2.4.s	Annual growth in services sector	ос	State Income Division – DE&S	Annual	All Departments	P&C (DE&S)	
8.3	Promote development-oriented policies that support productive activities, decent job creation, entrepreneurship, creativity and innovation, and encourage the formalization and growth of micro-, small- and medium-sized enterprises, including through access to financial services						
8.3.1	Percentage of workers engaged in informal sector (proprietary and partnership) enterprises among workers engaged in non- agriculture sector	ос	Periodic Labour Force Survey (PLFS)	Annual	L&ESI All Departments	P&C (DE&S)	
8.4	Improve progressively, through 203 decouple economic growth from en Programmes on Sustainable Consu	nvironmental c	legradation, in a	ccordance with	the 10-Year Fram	ework of	
8.4.1	Per capita fossil fuel consumption (petroleum products only)	oc	Indian Petroleum & Natural Gas Statistics	Annual	Energy	FS&CW	
8.5	By 2030, achieve full and productiv people and persons with disabilitie				and men, includi	ng for young	
8.5.1	Unemployment rate	ос	Periodic Labour Force Survey (PLFS)	Annual	All Departments	P&C (DE&S)	
8.5.2	Worker Population Ratio (WPR) among male and female	ос	Periodic Labour Force Survey (PLFS)	Annual	All Departments	P&C (DE&S)	
8.6	By 2020, substantially reduce the p	proportion of y	outh not in emplo	oyment, educati	on or training	·	
8.6.1	Unemployment rate for youth (15–29 years)	oc	Periodic Labour Force Survey (PLFS)	Annual	All Departments	P&C (DE&S)	



Reduce inequality within and among countries



Target/ Indicator No.	OSIF Indicator	Type of Indicator	Data Source	Periodicity	Lead Department(s)	Aligned Department(s)
10.3	Ensure equal opportunity and redupolicies and practices and promotion	•		- · ·	-	ory laws,
10.3.1	Unemployment rate among SCs and STs	ос	Periodic Labour Force Survey (PLFS)	Annual	All Departments	ST&SC Devt. P&C (DE&S)
10.4	Adopt policies, especially fiscal, we	age and social	protection polic	ies, and progress	sively achieve gro	eater equality
10.4.1.s	Percentage of expenditure incurred for the welfare of SCs and STs	OP	State Budget	Annual	ST&SC Devt. Finance All Departments	ST&SC Devt. P&C (DE&S)
10.7	Facilitate orderly, safe, regular and implementation of planned and we	•	-		including throug	h the
10.7.1.s	Percentage of eligible beneficiaries issued One Nation One Ration Card (ONORC)	OP	ONORC/ Department Data	Annual	FS&CW	L&ESI R&DM H&UD E&IT
						SUSTAINABLE CITIES And communities
	cities and human se esilient and sustain		its inclusi	ve,	Â	

Target/ Indicator No.	OSIF Indicator	Type of Indicator	Data Source	Periodicity	Lead Department(s)	Aligned Department(s)
11.1	By 2030, ensure access for all to ac	lequate, safe a	ind affordable ho	ousing and basic	services and up	grade slums
11.1.5	Percentage of urban households using clean fuel for cooking	oc	National Family Health Survey (NFHS)	3 years	H&UD	Energy FS&CW

Ensure sustainable consumption and production patterns



Target/ Indicator No.	OSIF Indicator	Type of Indicator	Data Source	Periodicity	Lead Department(s)	Aligned Department(s)
12.2	By 2030, achieve the sustainable management and efficient use of natural resources					
12.2.3	Per capita fossil fuel consumption (petroleum products only) (Repeat from 8.4.1)	ос	Indian Petroleum & Natural Gas Statistics	Annual	Energy	FS&CW
12.3	By 2030, halve per capita global for production and supply chains, inclu			sumer levels and	reduce food loss	ses along
12.3.1	Post-harvest storage and distribution losses of central/state pool stocks of rice	oc	Paddy Procurement Automation System (P-PAS)	Annual	FS&CW A&FE	Co-operation

Target/ Indicator No.	OSIF Indicator	Type of Indicator	Data Source	Periodicity	Lead Department(s)	Aligned Department(s)
12.7	Promote public procurement pract	ices that are su	ustainable, in acc	cordance with no	ational policies a	nd priorities
12.71.s	Percentage of annual value of goods and services procured by state government departments/ agencies from Micro, Small & Medium Enterprises (MSMEs) located in the state	OP	Department Data	Annual	MSME	All Departments

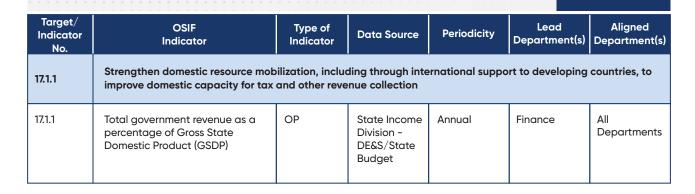
Promote peaceful and inclusive societies for sustainable development, provide access to justice for all and build effective, accountable and inclusive institutions at all levels

16 PEACE, JUSTICE AND STRONG INSTITUTIONS

> PARTNERSHIPS FOR THE GOALS

Target/ Indicator No.	OSIF Indicator	Type of Indicator	Data Source	Periodicity	Lead Department(s)	Aligned Department(s)		
16.6	Develop effective, accountable and	Develop effective, accountable and transparent institutions at all levels						
16.6.1.s	Percentage of services delivered end to end online against total services provided under Odisha Right to Public Services Act, 2012 etc.	oc	Odisha Right to Public Services Act (ORTPSA)/ Department Data	Real time	All Departments	GA&PG		
16.6.3.s	Percentage of services delivered against applications received within stipulated time frame under Odisha Right to Public Services Act, 2012 etc.	oc	Odisha Right to Public Services Act (ORTPSA)/ Department Data	Real time	All Departments	GA&PG		

Strengthen the means of implementation and revitalize the global partnership for sustainable Development





Planning & Convergence Department Government of Odisha