


### OSIF 2.0: SDG Indicators Ready Reckoner

**Home Department** 



Planning & Convergence Department
Government of Odisha

### OSIF 2.0: SDG Indicators Ready Reckoner

#### **Abstract**

#### **Home Department**



Goal	1 POVERTY	3 GOOD HEALTH  AND WELL-BEING	5 GENDER EQUALITY	8 DECENT YORK AND ECONOMIC GROWTH	9 NOUSTRY, INNOVATION AND INTRASTRUCTURE	10 REDUCED INCOVALITIES	11 SUSTAINABLE CITIES AND COMMUNITIES	12 RESPONSIBLE CONSUMPTION AND PRODUCTION	16 PEACE, JUSTICE AND STRONG INSTITUTIONS	17 FARTHERSHIPS FOR THE GOALS
No. of Targets	3	3	2	7	3	4	1	1	7	1
No. of Indicators	3	3	7	10	3	7	2	1	12	1

#### **OSIF 2.0: SDG Indicators Ready Reckoner**

©Copyright 2023 Government of Odisha

#### Published by

Planning & Convergence Department Government of Odisha

All rights reserved. No part of this publication may be reproduced, stored or transmitted in any format by any means with out the prior permission of the Government of Odisha

#### Prepared by

SDG Cell, Planning & Convergence Department Government of Odisha

## End poverty in all its forms everywhere



Target/ Indicator No.	OSIF Indicator	Type of Indicator	Data Source	Periodicity	Lead Department(s)	Aligned Department(s)				
1.1	By 2030, eradicate extreme povert less than \$1.25 a day	By 2030, eradicate extreme poverty for all people everywhere, currently measured as people living on less than \$1.25 a day								
1.1.1	Percentage of population living below the poverty line	ос	NITI Aayog (Tendulkar Committee Estimates, 2013)	Non- periodic	All Departments	P&C (DE&S)				
1.a	Ensure significant mobilization of resources from a variety of sources, including through enhanced development cooperation, in order to provide adequate and predictable means for developing countries, in particular least developed countries, to implement programmes and policies to end poverty in all its dimensions									
1.a.1.s	Proportion of expenditure made under Goal 1 of SDG Budget to total state government expenditure	ОР	State Budget	Annual	Finance	All Departments				
1.b	Create sound policy frameworks at gender-sensitive development stro		~							
1.b.1	Proportion of expenditure made under Gender Budget to total state government expenditure	OP	State Budget	Annual	Finance W&CD	All Departments				

## Ensure healthy lives and promote well-being for all at all ages




Target/ Indicator No.	OSIF Indicator	Type of Indicator	Data Source	Periodicity	Lead Department(s)	Aligned Department(s)		
3.4	By 2030, reduce by one third premature mortality from non-communicable diseases through prevention and treatment and promote mental health and well-being							
3.4.1	Suicide mortality rate (per 1,00,000 population)	ос	National Crime Records Bureau (NCRB) / Department Data	Annual	Home H&FW			
3.6	By 2020, halve the number of global deaths and injuries from road traffic accidents							
3.6.1	Persons killed/ injured due to road traffic accidents per 1,00,000 population	ос	National Crime Records Bureau (NCRB) / Department Data	Annual	C&T Home			
3.9	By 2030, substantially reduce the r soil pollution and contamination	number of deat	ths and illnesses t	from hazardous	chemicals and ai	r, water and		
3.9.2	Mortality rate attributed to unintentional poisoning	ос	National Crime Records Bureau (NCRB) / Department Data	Annual	Home FE&CC A&FE			

## Achieve gender equality and empower all women and girls



Target/ Indicator No.	OSIF Indicator	Type of Indicator	Data Source	Periodicity	Lead Department(s)	Aligned Department(s)				
5.2		Eliminate all forms of violence against all women and girls in the public and private spheres, including trafficking and sexual and other types of exploitation								
5.2.1	Rate of crimes against women per 1,00,000 female population	ос	National Crime Records Bureau (NCRB)/ Department Data	Annual	Home	W&CD				
5.2.2	Percentage of ever-married women age 18-49 years who have ever experienced sexual violence by 18	ос	National Family Health Survey (NFHS)	3 years	W&CD Home					
5.2.3	Percentage of ever-married women age 18-49 years who have ever experienced spousal violence	OC	National Family Health Survey (NFHS)	3 years	Home W&CD					
5.2.4	Percentage of sexual crime against girl children to total crime against children	ос	National Crime Records Bureau (NCRB)/ Department Data	Annual	Home W&CD					
5.2.5	Percentage of trafficking of girl children to total children trafficked	ос	National Crime Records Bureau (NCRB)/ State Crime Records Bureau (SCRB)	Annual	W&CD Home					
5.5	Ensure women's full and effective p decision-making in political, econo			nities for leader	ship at all levels	of				
5.5.1	Percentage of seats held by women in (i) Parliament (ii) State Legislature (iii) Local Self Government	oc	State Election Commission	5 years	Home-Election (State LA & Parliament) PR&DW (Local Self Govt - Rural) H&UD (Local Self Govt - Urban)					
5.5.2	Percentage of women candidates to total candidates contested for seats in (i) Parliament (ii) State Legislature (iii) Local Self Government	ОР	State Election Commission	5 years	Home-Election (State LA & Parliament) PR&DW (Local Self Govt - Rural) H&UD (Local Self Govt - Urban)					

# Promote sustained, inclusive and sustainable economic growth, full and productive employment and decent work for all




Target/ Indicator No.	OSIF Indicator	Type of Indicator	Data Source	Periodicity	Lead Department(s)	Aligned Department(s)				
8.1	Sustain per capita economic growt 7 percent gross domestic product g					at least				
8.1.1	Annual growth rate of Gross State Domestic Product (GSDP) (adjusted to price changes) per capita	ОС	State Income Division – DE&S	Annual	All Departments	P&C (DE&S)				
8.2		Achieve higher levels of economic productivity through diversification, technological upgrading and innovation, including through a focus on high-value added and labour-intensive sectors								
8.2.1	Annual growth rate of Gross State Domestic Product (GSDP) per employed person	ос	State Income Division - DE&S	Annual	All Departments	P&C (DE&S)				
8.2.4.s	Annual growth in services sector	ос	State Income Division – DE&S	Annual	All Departments	P&C (DE&S)				
8.3	Promote development–oriented policies that support productive activities, decent job creation, entrepreneurship, creativity and innovation, and encourage the formalization and growth of micro–, small– and medium–sized enterprises, including through access to financial services									
8.3.1	Percentage of workers engaged in informal sector (proprietary and partnership) enterprises among workers engaged in non agriculture sector	ос	Periodic Labour Force Survey (PLFS)	Annual	L&ESI All Departments	P&C (DE&S)				
8.5	By 2030, achieve full and productiv people and persons with disabilitie				and men, includi	ng for young				
8.5.1	Unemployment rate	ос	Periodic Labour Force Survey (PLFS)	Annual	All Departments	P&C (DE&S)				
8.5.2	Worker Population Ratio (WPR) among male and female	ос	Periodic Labour Force Survey (PLFS)	Annual	All Departments	P&C (DE&S)				
8.6	By 2020, substantially reduce the p	roportion of ye	outh not in emplo	yment, education	on or training					
8.6.1	Unemployment rate for youth (15-29 years)	ос	Periodic Labour Force Survey (PLFS)	Annual	All Departments	P&C (DE&S)				
8.7	Take immediate and e ective meas and secure the prohibition and elin child soldiers, and by 2025 end chil	nination of the	worst forms of cl							
8.7.1	Human trafficking cases per 1,00,000 population	ос	National Crime Records Bureau (NCRB)/ Department Data	Annual	Home	W&CD				
8.7.2	Number of missing children reported per 1,00,000 children	ос	National Crime Records Bureau (NCRB)/ Department Data	Annual	Home	W&CD				

Target/ Indicator No.	OSIF Indicator	Type of Indicator	Data Source	Periodicity	Lead Department(s)	Aligned Department(s)		
8.8	Protect labour rights and promote safe and secure working environments for all workers, including migrant workers, in particular women migrants, and those in precarious employment							
8.8.4.s	Number of women reported as sexually harassed at work or office premises per 1,00,000 women	()(:	National Crime Records Bureau (NCRB)/ Department Data	Annual	Home W&CD	L&ESI		

#### Build resilient infrastructure, promote inclusive and sustainable industrialization and foster innovation



Target/ Indicator No.	OSIF Indicator	Type of Indicator	Data Source	Periodicity	Lead Department(s)	Aligned Department(s)			
9.5	Enhance scientific research, upgrade the technological capabilities of industrial sectors in all countries, in particular developing countries, including, by 2030, encouraging innovation and substantially increasing the number of research and development workers per 1 million people and public and private research and development spending								
9.5.3	Number of patents granted per 1,00,000 population	ос	Department Data	Annual	S&T Industries MSME HT&H SD&TE All Departments				
9.a	Facilitate sustainable and resilient infrastructure development in developing countries through enhanced financial, technological and technical support to African countries, least developed countries, landlocked developing countries and small island developing States								
9.a.1.s	Percentage of capital outlay on infrastructure development to total state government expenditure	ОР	State Budget	Annual	Finance All Departments				
9.b	Support domestic technology devel a conducive policy environment for	•			-	• •			
9.b.1.s	Percentage of Micro, Small & Medium Enterprises (MSMEs) assisted/incentivised for diversification, modernization and bringing-in new technology	ОР	Department Data	Annual	MSME All Departments	-			





Target/ Indicator	OSIF	Type of	Data Source	Periodicity	Lead	Aligned			
No.	Indicator	Indicator			Department(s)	Department(s)			
10.1	By 2030, progressively achieve and sustain income growth of the bottom 40 per cent of the population at a rate higher than the national average								
10.1.1	Growth rate of household expenditure per capita among the bottom 40 percent of the population	oc	National Sample Survey- Monthly Per Capita Consumer Expenditure (NSS- MPCE)	Non- Periodic	All Departments	P&C (DE&S)			
10.1.2.s	Palma ratio of household expenditure	ос	National Sample Survey- Monthly Per Capita Consumer Expenditure (NSS- MPCE)	Non- Periodic	All Departments	P&C (DE&S)			
10.2	By 2030, empower and promote the disability, race, ethnicity, origin, reli				rrespective of ag	e, sex,			
10.2.2	Percentage of seats held by SCs and STs in (i) Parliament (ii) State Legislature (iii) Local Self Government	ос	State Election Commission	5 years	Home – Election (State LA & Parliament) PR&DW (Local Self Govt – Rural) H&UD (Local Self Govt – Urban)				
10.3	Ensure equal opportunity and redu and practices and promoting appro					ry laws, policies			
10.3.1	Unemployment rate among SCs and STs	ос	Periodic Labour Force Survey (PLFS)	Annual	All Departments	ST&SC Devt. P&C (DE&S)			
10.3.2.s	Total number of cases registered under the SC/ST Prevention of Atrocities Act, 1989 per 1,00,000 population	ос	National Crime Records Bureau (NCRB)/ Department Data	Annual	Home	ST&SC Devt.			
10.3.3.s	Percentage share of SCs and STs among undertrial prisoners	ОР	National Crime Records Bureau (NCRB)/ Department Data	Annual	Home	ST&SC Devt.			
10.4	10.4 Adopt policies, especially fisco achieve greater equality	al, wage and s	ocial protection p	oolicies, and prog	gressively				
10.4.1.s	Percentage of expenditure incurred for the welfare of SCs and STs	OP	State Budget	Annual	ST&SC Devt. Finance All Departments				

### Make cities and human settlements inclusive, safe, resilient and sustainable



Target/ Indicator No.	OSIF Indicator	Type of Indicator	Data Source	Periodicity	Lead Department(s)	Aligned Department(s)			
11.2	By 2030, provide access to safe, affordable, accessible and sustainable transport systems for all, improving road safety, notably by expanding public transport, with special attention to the needs of those in vulnerable situations, women, children, persons with disabilities and older persons								
11.2.3.s	Percentage of signalized intersections under CCTV surveillance	OP	Smart City/ ITMS- Department Data	Annual	H&UD C&T	Home			
11.2.4	Total number of fatalities recorded in road accidents within city limits per 1,00,000 urban population	OC	National Crime Records Bureau (NCRB)/ Department Data	Annual	Home	C&T H&UD			

### Ensure sustainable consumption and production patterns



Target/ Indicator No.	OSIF Indicator	Type of Indicator	Data Source	Periodicity	Lead Department(s)	Aligned Department(s)		
12.4	Promote public procurement practices that are sustainable, in accordance with national policies and priorities							
12.7.1.s	Percentage of annual value of goods and services procured by state government departments/ agencies from Micro, Small & Medium Enterprises (MSMEs) located in the state	ОР	Department Data	Annual	MSME	All Departments		

Promote peaceful and inclusive societies for sustainable development, provide access to justice for all and build effective, accountable and inclusive institutions at all levels




Target/ Indicator No.	OSIF Indicator	Type of Indicator	Data Source	Periodicity	Lead Department(s)	Aligned Department(s)		
16.1	Significantly reduce all forms of violence and related death rates everywhere							
16.1.1	Number of victims reported under murder (Section 302, IPC) per 1,00,000 population	ос	National Crime Records Bureau (NCRB)/ Department Data	Annual	Home			
16.1.2	Crime rate of offences affecting the human body per 1,00,000 population	ос	National Crime Records Bureau (NCRB)/ Department Data	Annual	Home			


Target/ Indicator No.	OSIF Indicator	Type of Indicator	Data Source	Periodicity	Lead Department(s)	Aligned Department(s)		
16.2	End abuse, exploitation, trafficking and all forms of violence against and torture of children							
16.2.1	Number of persons registered as rescued from human trafficking per 1,00,000 population	ос	National Crime Records Bureau (NCRB)/ Department Data	Annual	Home			
16.2.2	Number of victims reported under crimes against children per 1,00,000 children	ос	National Crime Records Bureau (NCRB)/ Department Data	Annual	Home			
16.2.3	Number of missing children reported per 1,00,000 children (Repeat from 8.7.2)	ос	National Crime Records Bureau (NCRB)/ Department Data	Annual	Home	W&CD		
16.3	Promote the rule of law at the nation	onal and interr	national levels ar	nd ensure equal	access to justice	for all		
16.3.3	Percentage of undertrials to total number of prison inmates	ос	National Crime Records Bureau (NCRB)/ Department Data	Annual	Home			
16.4	By 2030, significantly reduce illicit financial and arms flows, strengthen the recovery and return of stolen assets and combat all forms of organized crime							
16.4.1	Total number of cases registered under Arms Act, 1959 per 1,00,000 population	PRO	National Crime Records Bureau (NCRB)/ Department Data	Annual	Home			
16.4.2	Percentage of value of property recovered to total stolen property reported	PRO	National Crime Records Bureau (NCRB)/ Department Data	Annual	Home			
16.6	Develop effective, accountable and	d transparent i	institutions at all	levels				
16.6.1.s	Percentage of services delivered end to end online against total services provided under Odisha Right to Public Services Act, 2012 etc.	PRO	Odisha Right to Public Services Act (ORTPSA)/ Department Data	Real time	All Departments	GA&PG		
16.6.3.s	Percentage of services delivered against applications received within stipulated time frame under Odisha Right to Public Services Act, 2012 etc.	PRO	Odisha Right to Public Services Act (ORTPSA)/ Department Data	Real time	All Departments	GA&PG		
16.7	16.7Ensure responsive, inclusive, participatory and representative decision-making at all levels							
16.7.2	Percentage of seats held by SCs and STs in (I) Parliament (ii) State Legislature (iii) Local Self Government (Repeat from 10.2.2)	ос	State Election Commission	5 years	Home-Election (State LA & Parliament) PR&DW (Local Self Govt - Rural) H&UD (Local Self Govt - Urban)			
16.a	Strengthen relevant national institutions, including through international cooperation, for building capacity at all levels, in particular in developing countries, to prevent violence and combat terrorism and crime							
16.a.1.s	Percentage of cases disposed against cases registered with Odisha Human Rights Commission	OC	Department Data	Annual	Home			

# Strengthen the means of implementation and revitalize the global partnership for sustainable Development



Target/ Indicator No.	OSIF Indicator	Type of Indicator	Data Source	Periodicity	Lead Department(s)	Aligned Department(s)	
17.1	Strengthen domestic resource mobilization, including through international support to developing countries, to improve domestic capacity for tax and other revenue collection						
17.1.1	Total government revenue as a percentage of Gross State Domestic Product (GSDP)	ОР	State Income Division - DE&S/ State Budget	Annual	Finance	All Departments	







Planning & Convergence Department,
Government of Odisha