


OSIF 2.0: SDG Indicators Ready Reckoner

Micro, Small & Medium Enterprises Department



Planning & Convergence Department
Government of Odisha

OSIF 2.0: SDG Indicators Ready Reckoner

Abstract

Micro, Small & Medium Enterprises Department



Goal	1 poverty 小 中	4 QUALITY EDUCATION	5 GEHOLER SUPPLIES	6 CLEAM WATER AND SARITATION	8 DECENT YORK AND ECONOMIC GROWTH	9 MOLSTRY, IMPOVATION AND INFRASTRUCTURE	10 REDUCED INCOMPLINES	11 SUSTAINABLE CITIES AND COMMUNITIES	12 RESPONSIBLE CONSUMPTION AND PRODUCTION	16 PEAGE JUSTICE AND STRONG INSTITUTIONS	17 PARTINENSHIPS FOR THE GOALS
No. of Targets	3	1	2	2	6	5	4	1	3	1	2
No. of Indicators	3	1	4	3	12	7	5	3	3	2	2

OSIF 2.0: SDG Indicators Ready Reckoner

© Copyright 2023 Government of Odisha

Published by

Planning & Convergence Department Government of Odisha

All rights reserved. No part of this publication may be reproduced, stored or transmitted in any format by any means without the prior permission of the Government of Odisha

Prepared by

SDG Cell, Planning & Convergence Department Government of Odisha, Bhubaneswar

End poverty in all its forms everywhere



Target/ Indicator No.	OSIF Indicator	Type of Indicator	Data Source	Periodicity	Lead Department(s)	Aligned Department(s)			
1.1	By 2030, eradicate extreme poverty for all people everywhere, currently measured as people living on less than \$1.25 a day								
1.1.1	Percentage of population living below the poverty line	ос	NITI Aayog (Tendulkar Committee Estimates, 2013)	Non- periodic	All Departments	P&C (DE&S)			
1.a	Ensure significant mobilization of resources from a variety of sources, including through enhanced development cooperation, in order to provide adequate and predictable means for developing countries, in particular least developed countries, to implement programmes and policies to end poverty in all its dimensions								
1.a.1.s	Proportion of expenditure made under Goal 1 of SDG Budget to total state government expenditure	ОР	State Budget	Annual	Finance	All Departments			
1.b	Create sound policy frameworks at the national, regional and international levels, based on pro-poor and gender-sensitive development strategies, to support accelerated investment in poverty eradication actions								
1.b.1	Proportion of expenditure made under Gender Budget to total state government expenditure	OP	State Budget	Annual	Finance W&CD	All Departments			

Ensure inclusive and equitable quality education and promote lifelong learning opportunities for all



Target/ Indicator No.	OSIF Indicator	Type of Indicator	Data Source	Periodicity	Lead Department(s)	Aligned Department(s)		
4.4	By 2030, substantially increase the number of youth and adults who have relevant skills, including technical and vocational skills, for employment, decent jobs and entrepreneurship							
4.4.1	Percentage of youth and adults (18-35 years) placed / employed out of those imparted skill/ vocational/ technical/ professional education/ training	ос	PMKVY/ DDUGKY Scheme Data	Annual	SD&TE PR&DW MS HT&H MSME			

Achieve gender equality and empower all women and girls



Target/ Indicator	OSIF Indicator	Type of Indicator	Data Source	Periodicity	Lead Department(s)	Aligned Department(s)			
No. 5.1	End all forms of discrimination against all women and girls everywhere								
5.1.2.s	Percentage gap between female Worker Population Ratio (WPR) and male WPR	ОС	Periodic Labour Force Survey (PLFS)	Annual	PR&DW H&UD MSME HT&H MS Industries A&FE F&ARD FE&CC	L&ESI P&C (DE&S)			
5.1.3.s	Female to male ratio of average wages/salaries received per day by i. Regular wage or salaried employees ii. Self-employed iii. Casual labour	ос	Period Labour Force Survey (PLFS)	Annual	PR&DW H&UD MSME HT&H MS Industries A&FE F&ARD FE&CC	L&ESI			
5.1.4.s	Female Labour Force Participation Rate (LFPR)	ос	Periodic Labour Force Survey (PLFS)	Annual	PR&DW H&UD MSME HT&H MS Industries A&FE F&ARD FE&CC	L&ESI			
5.5	Ensure women's full and effective p decision-making in political, econd			nities for leader	ship at all levels	of			
5.5.3	Percentage of Micro, Small, Medium Enterprises (MSMEs) owned/ led by women	ос	Department Data	Annual	MSME				


Ensure availability and sustainable management of water and sanitation for all



Target/ Indicator No.	OSIF Indicator	Type of Indicator	Data Source	Periodicity	Lead Department(s)	Aligned Department(s)
6.3	By 2030, improve water quality by r chemicals and materials, halving th and safe reuse globally	•	•	. •	•	
6.3.1	Sewage Treatment Plant (STP)/ Septage Treatment Plant (SeTP) capacity commissioned per capita	ОР	Department Data	Annual	H&UD	Industries MSME
6.3.4.s	Percentage of industries (17 category of highly polluting industries/ grossly polluting industries/red category of industries) complying with Central Pollution Control Board (CPCB) wastewater treatment norms	ОР	State Pollution Control Board (SPCB)	Annual	FE&CC	H&UD Industries MSME L&ESI

Target/ Indicator No.	OSIF Indicator	Type of Indicator	Data Source	Periodicity	Lead Department(s)	Aligned Department(s)
6.6	By 2020, protect and restore water and lakes	-related ecosy	stems, including	mountains, fores	sts, wetlands, rive	ers, aquifers
6.6.1	Percentage of territorial blocks marked (I) Critical (ii) Semi-critical out of total territorial blocks (Ground Water)	oc	National Compilation on Dynamic Ground Water Resources of India, CGWB	Non- periodic	WR	Industries MSME A&FE HT&H

Promote sustained, inclusive and sustainable economic growth, full and productive employment and decent work for all



Target/ Indicator No.	OSIF Indicator	Type of Indicator	Data Source	Periodicity	Lead Department(s)	Aligned Department(s)
8.1	Sustain per capita economic growt percent gross domestic product gro				•	at least 7
8.1.1	Annual growth rate of Gross State Domestic Product (GSDP) (adjusted to price changes) per capita	ос	State Income Division - DE&S	Annual	All Departments	P&C (DE&S)
8.2	Achieve higher levels of economic processing through a focus on high varieties.	•		•	cal upgrading ar	d innovation,
8.2.1	Annual growth rate of Gross State Domestic Product (GSDP) per employed person	oc	State Income Division - DE&S	Annual	All Departments	P&C (DE&S)
8.2.2	Annual growth in manufacturing sector	OC	State Income Division - DE&S	Annual	Industries MSME L&ESI	P&C (DE&S)
8.2.4.s	Annual growth in services sector	ОС	State Income Division - DE&S	Annual	All Departments	P&C (DE&S)
8.3	Promote development-oriented po creativity and innovation, and ence enterprises, including through acce	ourage the for	malization and g	· · · · · · · · · · · · · · · · · · ·	•	•
8.3.1	Percentage of workers engaged in informal sector (proprietary and partnership) enterprises among workers engaged in non-agriculture sector	ос	Periodic Labour Force Survey (PLFS)	Annual	L&ESI All Departments	P&C (DE&S)
8.3.2	Percentage of start-ups recognized under Start-up India/ Start-up Odisha scheme	ОР	Start-up India/ Start up Odisha portal/ Department Data	Annual	MSME	Industries
8.3.3	Outstanding credit growth to Micro Small & Medium Enterprises (MSMEs)	OP	State Level Bankers' Committee (SLBC)	Annual	MSME	Finance
8.3.4	Percentage of Micro, Small & Medium Enterprises (MSMEs) credit linked under various government schemes	ОР	Department Data	Annual	MSME	Finance

Target/ Indicator No.	OSIF Indicator	Type of Indicator	Data Source	Periodicity	Lead Department(s)	Aligned Department(s)			
8.4	Improve progressively, through 2030, global resource efficiency in consumption and production and endeavour to decouple economic growth from environmental degradation, in accordance with the 10-Year Framework of Programmes on Sustainable Consumption and Production, with developed countries taking the lead								
8.4.2	Percentage of waste recycled to waste generated	ос	Department Data/ State Pollution Control Board (SPCB)	Annual	FE&CC H&UD	Industries L&ESI MSME			
8.5	By 2030, achieve full and productive employment and decent work for all women and men, including for young people and persons with disabilities, and equal pay for work of equal value								
8.5.1	Unemployment rate	ос	Periodic Labour Force Survey (PLFS)	Annual	All Departments	P&C (DE&S)			
8.5.2	Worker Population Ratio (WPR) among male and female	ос	Periodic Labour Force Survey (PLFS)	Annual	All Departments	P&C (DE&S)			
8.6	By 2020, substantially reduce the proportion of youth not in employment, education or training								
8.6.1	Unemployment rate for youth (15-29 years)	ос	Periodic Labour Force Survey (PLFS)	Annual	All Departments	P&C (DE&S)			

Build resilient infrastructure, promote inclusive and sustainable industrialization and foster innovation



Target/ Indicator No.	OSIF Indicator	Type of Indicator	Data Source	Periodicity	Lead Department(s)	Aligned Department(s)		
9.2	Promote inclusive and sustainable industrialization and, by 2030, significantly raise industry's share of employment and gross domestic product, in line with national circumstances, and double its share in least developed countries							
9.2.1	Percentage share of Industry sector in Gross Value Added (GVA)	ос	State Income Division - DE&S	Annual	Industries MSME	P&C (DE&S)		
9.2.2	Growth of Gross Value Added (GVA) in Industry sector	ос	State Income Division - DE&S	Annual	Industries MSME	P&C (DE&S)		
9.2.3	Manufacturing employment as a proportion of total employment	ос	Periodic Labour Force Survey (PLFS)	Annual	Industries MSME	P&C (DE&S)		
9.3	Increase the access of small-scale financial services, including afforda		•			ntries, to		
9.3.1	Percentage of credit flow to Micro, Small & Medium Enterprises (MSMEs) as a percentage of total adjusted net bank credit	ОР	State Level Bankers' Committee (SLBC)	Annual	MSME Finance			
9.5	Enhance scientific research, upgrade the technological capabilities of industrial sectors in all countries, in particular developing countries, including, by 2030, encouraging innovation and substantially increasing the number of research and development workers per 1 million people and public and private research and development spending							

Target/ Indicator No.	OSIF Indicator	Type of Indicator	Data Source	Periodicity	Lead Department(s)	Aligned Department(s)		
9.5.3	Number of patents granted per 1,00,000 population	ос	Department Data	Annual	S&T Finance MSME HT&H SD&TE All Departments			
9.a	Facilitate sustainable and resilient infrastructure development in developing countries through enhanced financial, technological and technical support to African countries, least developed countries, landlocked developing countries and small island developing States							
9.a.1.s	Percentage of capital outlay on infrastructure development to total state government expenditure	ОР	State Budget	Annual	Finance All Departments			
9.b	Support domestic technology development, research and innovation in developing countries, including by ensuring a conducive policy environment for, inter alia, industrial diversification and value addition to commodities							
9.b.1.s	Percentage of Micro, Small & Medium Enterprises (MSMEs) assisted/incentivised for diversification, modernization and bringing-in new technology	ОР	Department Data	Annual	MSME All Departments			

Reduce inequality within and among countries



Target/ Indicator No.	OSIF Indicator	Type of Indicator	Data Source	Periodicity	Lead Department(s)	Aligned Department(s)			
10.1	By 2030, progressively achieve and sustain income growth of the bottom 40 per cent of the population at a rate higher than the national average								
10.1.1	Growth rate of household expenditure per capita among the bottom 40 percent of the population	ос	National Sample Survey- Monthly Per Capita Consumer Expenditure (NSS- MPCE)	Non- Periodic	All Departments	P&C (DE&S)			
10.1.2.s	Palma ratio of household expenditure	ос	National Sample Survey- Monthly Per Capita Consumer Expenditure (NSS- MPCE)	Non- Periodic	All Departments	P&C (DE&S)			
10.2	By 2030, empower and promote th disability, race, ethnicity, origin, rel	•	•		irrespective of a	ge, sex,			
10.2.1.s	Percentage of Micro, Small & Medium Enterprises (MSMEs) owned/ led by SCs and STs	ос	Department Data	Annual	MSME	ST&SC Devt.			
10.3	Ensure equal opportunity and reduce inequalities of outcome, including by eliminating discriminatory laws, policies and practices and promoting appropriate legislation, policies and action in this regard								
10.3.1	Unemployment rate among SCs and STs	ос	Periodic Labour Force Survey (PLFS)	Annual	All Departments	ST&SC Devt. P&C (DE&S)			

Target/ Indicator No.	OSIF Indicator	Type of Indicator	Data Source	Periodicity	Lead Department(s)	Aligned Department(s)
10.4	Adopt policies, especially fiscal, wo	age and social	protection polici	es, and progress	sively achieve gre	eater equality
10.4.1.s	Percentage of expenditure incurred for the welfare of SCs and STs	ОР	State Budget	Annual	ST&SC Devt. Finance All Departments	

Make cities and human settlements inclusive, safe, resilient and sustainable



Target/ Indicator No.	OSIF Indicator	Type of Indicator	Data Source	Periodicity	Lead Department(s)	Aligned Department(s)
11.6	By 2030, reduce the adverse per capita environmental impact of cities, including by paying special attention to air quality and municipal and other waste management					
11.6.1	Percentage of wards in Urban Local Bodies (ULBs) covered with 100% door-to-door collection and transportation of solid waste	ос	Swachh Survekshan	Annual	H&UD Industries MSME A&FE F&ARD	FE&CC
11.6.2	Percentage of wards in Urban Local Bodies (ULBs) covered with 100% segregation at source maintained till processing/ disposal facilities	ОС	Swachh Survekshan	Annual	H&UD Industries MSME A&FE F&ARD	FE&CC
11.6.4.s	Installed capacity of Faecal Sludge Treatment Plant (FSTP)/ STP in Urban Local Bodies (ULBs) as a percentage of total faecal sludge/ sewage collected/ generated	ОС	Swachh Survekshan	Annual	H&UD	FE&CC Industries MSME L&ESI

Ensure sustainable consumption and production patterns



Target/ Indicator No.	OSIF Indicator	Type of Indicator	Data Source	Periodicity	Lead Department(s)	Aligned Department(s)
12.4	By 2020, achieve the environmenta in accordance with agreed interna in order to minimize their adverse in	tional framewo	orks, and significe	antly reduce the	•	
12.4.1	Percentage of hazardous waste recycled/ treated to total hazardous waste generated	ос	State Pollution Control Board (SPCB)/ Swachh Survekshan	Annual	FE&CC L&ESI Industries MSME HT&H	
12.6	Encourage companies, especially large and transnational companies, to adopt sustainable practices and to integrate sustainability information into their reporting cycle					ces and to
12.6.1	Percentage of companies publishing sustainability or Environmental, Social and Governance (ESG) reports	PRO	Department Data	Annual	Industries	MSME

Target/ Indicator No.	OSIF Indicator	Type of Indicator	Data Source	Periodicity	Lead Department(s)	Aligned Department(s)
12.7	Promote public procurement pract	ices that are su	ustainable, in acc	cordance with no	ational policies a	nd priorities
12.7.1.s	Percentage of annual value of goods and services procured by state government departments/ agencies from Micro, Small & Medium Enterprises (MSMEs) located in the state	ОР	Department Data	Annual	MSME	All Departments

Promote peaceful and inclusive societies for sustainable development, provide access to justice for all and build effective, accountable and inclusive institutions at all levels





Target/ Indicator No.	OSIF Indicator	Type of Indicator	Data Source	Periodicity	Lead Department(s)	Aligned Department(s)
16.6	Develop effective, accountable and transparent institutions at all levels					
16.6.1.s	Percentage of services delivered end to end online against total services provided under Odisha Right to Public Services Act, 2012 etc.	ос	Odisha Right to Public Services Act (ORTPSA)/ Department Data	Real time	All Departments	GA&PG
16.6.3.s	Percentage of services delivered against applications received within stipulated time frame under Odisha Right to Public Services Act, 2012 etc.	ос	Odisha Right to Public Services Act (ORTPSA)/ Department Data	Real time	All Departments	GA&PG


Strengthen the means of implementation and revitalize the global partnership for sustainable Development



Target/ Indicator No.	OSIF Indicator	Type of Indicator	Data Source	Periodicity	Lead Department(s)	Aligned Department(s)
17.1	Strengthen domestic resource mobilization, including through international support to developing countries, to improve domestic capacity for tax and other revenue collection					
17.1.1	Total government revenue as a percentage of Gross State Domestic Product (GSDP)	OP	State Income Division - DE&S/ State Budget	Annual	Finance	All Departments
17.11	Significantly increase the exports of developing countries, in particular with a view to doubling the least developed countries' share of global exports by 2020					
17.11.1	Total exports as a proportion of Gross State Domestic Product (GSDP)	ОР	State Income Division - DE&S/ Directorate of Export Promotion	Annual	Industry MSME	P&C (DE&S)









Planning & Convergence Department,
Government of Odisha