


## OSIF 2.0: SDG Indicators Ready Reckoner

Odia Language Literature & Culture Department



Planning & Convergence Department
Government of Odisha

# OSIF 2.0: SDG Indicators Ready Reckoner

### **Abstract**

### Odia Language Literature & Culture Department



Goal	1 Mayery <b>小</b> ····································	8 ECCHT WORK AND ECONOMIC GROWTH	9 INDUSTRY INDUSTRIE	10 REQUESTES	11 SUSTAINABLE CITIES AND COMMUNITIES	12 RESPONSIBLE CONSUMPTION AND PRODUCTION	16 PEACE, AUSTRON AND STRONG INSTRUMENS	17 PARTHURSHIPS FOR THE GOALS
No. of Targets	3	5	3	3	1	1	1	1
No. of Indicators	3	7	3	4	1	1	2	1

OSIF 2.0: SDG Indicators Ready Reckoner

© Copyright 2023 Government of Odisha

#### **Published by**

Planning & Convergence Department Government of Odisha

All rights reserved. No part of this publication may be reproduced, stored or transmitted in any format by any means without the prior permission of the Government of Odisha

#### Prepared by


SDG Cell, Planning & Convergence Department Government of Odisha, Bhubaneswar

## End poverty in all its forms everywhere



Target/ Indicator No.	OSIF Indicator	Type of Indicator	Data Source	Periodicity	Lead Department(s)	Aligned Department(s)
1.1	By 2030, eradicate extreme povert than \$1.25 a day	y for all people	e everywhere, cui	rrently measured	as people living	on less
1.1.1	Percentage of population living below the poverty line	ос	NITI Aayog (Tendulkar Committee Estimates, 2013)	Non- periodic	All Departments	P&C (DE&S)
1.a	Ensure significant mobilization of re cooperation, in order to provide ac developed countries, to implement	lequate and pi	redictable means	s for developing	countries, in par	•
1.a.1.s	Proportion of expenditure made under Goal 1 of SDG Budget to total state government expenditure	ОР	State Budget	Annual	Finance	All Departments
1.b	Create sound policy frameworks at the national, regional and international levels, based on pro-poor and gender-sensitive development strategies, to support accelerated investment in poverty eradication actions					
1.b.1	Proportion of expenditure made under Gender Budget to total state government expenditure	OP	State Budget	Annual	Finance W&CD	All Departments

# Promote sustained, inclusive and sustainable economic growth, full and productive employment and decent work for all



Target/ Indicator No.	OSIF Indicator	Type of Indicator	Data Source	Periodicity	Lead Department(s)	Aligned Department(s)		
8.1		Sustain per capita economic growth in accordance with national circumstances and, in particular, at least 7 percent gross domestic product growth per annum in the least developed countries						
8.1.1	Annual growth rate of Gross State Domestic Product (GSDP) (adjusted to price changes) per capita	ос	State Income Division – DE&S	Annual	All Departments	P&C (DE&S)		
8.2	Achieve higher levels of economic productivity through diversification, technological upgrading and innovation, including through a focus on high value added and labour–intensive sectors							
8.2.1	Annual growth rate of Gross State Domestic Product (GSDP) per employed person	OC	State Income Division – DE&S	Annual	All Departments	P&C (DE&S)		
8.2.4.s	Annual growth in services sector	ос	State Income Division - DE&S	Annual	All Departments	P&C (DE&S)		
8.3	Promote development-oriented po creativity and innovation, and ence enterprises, including through acce	ourage the for	malization and g	· · · · · · · · · · · · · · · · · · ·				

Target/ Indicator No.	OSIF Indicator	Type of Indicator	Data Source	Periodicity	Lead Department(s)	Aligned Department(s)
8.3.1	Percentage of workers engaged in informal sector (proprietary and partnership) enterprises among workers engaged in non-agriculture sector	oc	Periodic Labour Force Survey (PLFS)	Annual	L&ESI AII Departments	P&C (DE&S)
8.5	By 2030, achieve full and productive employment and decent work for all women and men, including for young people and persons with disabilities, and equal pay for work of equal value					
8.5.1	Unemployment rate	ос	Periodic Labour Force Survey (PLFS)	Annual	All Departments	P&C (DE&S)
8.5.2	Worker Population Ratio (WPR) among male and female	ос	Periodic Labour Force Survey (PLFS)	Annual	All Departments	P&C (DE&S)
8.6	By 2020, substantially reduce the proportion of youth not in employment, education or training					
8.6.1	Unemployment rate for youth (15–29 years)	ос	Periodic Labour Force Survey (PLFS)	Annual	All Departments	P&C (DE&S)

### Build resilient infrastructure, promote inclusive and sustainable industrialization and foster innovation



Target/ Indicator No.	OSIF Indicator	Type of Indicator	Data Source	Periodicity	Lead Department(s)	Aligned Department(s)	
9.5	Enhance scientific research, upgrade the technological capabilities of industrial sectors in all countries, in particular developing countries, including, by 2030, encouraging innovation and substantially increasing the number of research and development workers per 1 million people and public and private research and development spending						
9.5.3	Number of patents granted per 1,00,000 population	ос	Department Data	Annual	S&T Industries MSME HT&H SD&TE All Departments		
9.a	Facilitate sustainable and resilient financial, technological and techni developing countries and small isla	cal support to	African countries				
9.a.1.s	Percentage of capital outlay on infrastructure development to total state government expenditure	ОР	State Budget	Annual	Finance All Departments		
9.b	Support domestic technology development, research and innovation in developing countries, including by ensuring a conducive policy environment for, inter alia, industrial diversification and value addition to commodities						
9.b.1.s	Percentage of Micro, Small & Medium Enterprises (MSMEs) assisted/ incentivised for diversification, modernization and bringing-in new technology	ОР	Department Data	Annual	MSME All Departments		

## Reduce inequality within and among countries



Target/ Indicator No.	OSIF Indicator	Type of Indicator	Data Source	Periodicity	Lead Department(s)	Aligned Department(s)
10.1	By 2030, progressively achieve and rate higher than the national avera		e growth of the l	oottom 40 per ce	ent of the popula	tion at a
10.1.1	Growth rate of household expenditure per capita among the bottom 40 percent of the population	ос	National Sample Survey- Monthly Per Capita Consumer Expenditure (NSS- MPCE)	Non- Periodic	All Departments	P&C (DE&S)
10.1.2.s	Palma ratio of household expenditure	ос	National Sample Survey- Monthly Per Capita Consumer Expenditure (NSS- MPCE)	Non- Periodic	All Departments	P&C (DE&S)
10.3	Ensure equal opportunity and redu policies and practices and promoti	•				ory laws,
10.3.1	Unemployment rate among SCs and STs	ос	Periodic Labour Force Survey (PLFS)	Annual	All Departments	ST&SC Devt. P&C (DE&S)
10.4	Adopt policies, especially fiscal, wage and social protection policies, and progressively achieve greater equality					
10.4.1.s	Percentage of expenditure incurred for the welfare of SCs and STs	ОР	State Budget	Annual	ST&SC Devt. Finance All Departments	

## Make cities and human settlements inclusive, safe, resilient and sustainable



Target/ Indicator No.	OSIF Indicator	Type of Indicator	Data Source	Periodicity	Lead Department(s)	Aligned Department(s)
11.4	Strengthen efforts to protect and safeguard the world's cultural and natural heritage					
11.4.1	Total per capita expenditure on the preservation, protection and conservation of all cultural and natural heritage	ОР	Department Data	Annual	OLL&C Law S&ME L&ESI H&UD PR&DW R&DM P&C (DE&S)	

## Ensure sustainable consumption and production patterns



Target/ Indicator No.	OSIF Indicator	Type of Indicator	Data Source	Periodicity	Lead Department(s)	Aligned Department(s)
12.7	Promote public procurement practices that are sustainable, in accordance with national policies and priorities					
12.7.1.s	Percentage of annual value of goods and services procured by state government departments/ agencies from Micro, Small & Medium Enterprises (MSMEs) located in the state	ОР	Department Data	Annual	MSME	All Departments

Promote peaceful and inclusive societies for sustainable development, provide access to justice for all and build effective, accountable and inclusive institutions at all levels





Target/ Indicator No.	OSIF Indicator	Type of Indicator	Data Source	Periodicity	Lead Department(s)	Aligned Department(s)	
16.6	Develop effective, accountable and transparent institutions at all levels						
16.6.1.s	Percentage of services delivered end to end online against total services provided under Odisha Right to Public Services Act, 2012 etc.	ос	Odisha Right to Public Services Act (ORTPSA)/ Department Data	Real time	All Departments	GA&PG	
16.6.3.s	Percentage of services delivered against applications received within stipulated time frame under Odisha Right to Public Services Act, 2012 etc.	ос	Odisha Right to Public Services Act (ORTPSA)/ Department Data	Real time	All Departments	GA&PG	

# Strengthen the means of implementation and revitalize the global partnership for sustainable Development



Target/ Indicator No.	OSIF Indicator	Type of Indicator	Data Source	Periodicity	Lead Department(s)	Aligned Department(s)
17.1	Strengthen domestic resource mobilization, including through international support to developing countries, to improve domestic capacity for tax and other revenue collection					
17.1.1	Total government revenue as a percentage of Gross State Domestic Product (GSDP)	ОР	State Income Division - DE&S/ State Budget	Annual	Finance	All Departments







Planning & Convergence Department,
Government of Odisha