


OSIF 2.0: SDG Indicators Ready Reckoner

Rural Development Department



Planning & Convergence Department Government of Odisha

OSIF 2.0: SDG Indicators Ready Reckoner

Abstract

Rural Development Department



Goal	1 ^{NO} POVERTY 州 省 市市 市	8 BECENT WIGHE AND ECONOMIC ERGITTH	9 INDUSTRY DIMONATION AND INFRASTRICTURE	10 PERIOCIA INCOLATIES	12 GENDUMPRON AND PRODUCTION	16 PRACE JUSTICE AND STRONG INSTRUCTIONS	17 PERHODSHIPS FOR THE GOALS
No. of Targets	3	5	4	3	1	1	1
No. of Indicators	3	7	4	4	1	2	1

OSIF 2.0: SDG Indicators Ready Reckoner

© Copyright 2023 Government of Odisha

Published by

Planning & Convergence Department Government of Odisha

All rights reserved. No part of this publication may be reproduced, stored or transmitted in any format by any means without the prior permission of the Government of Odisha

Prepared by


SDG Cell, Planning & Convergence Department Government of Odisha, Bhubaneswar

End poverty in all its forms everywhere



Target/ Indicator No.	OSIF Indicator	Type of Indicator	Data Source	Periodicity	Lead Department(s)	Aligned Department(s)		
1.1	By 2030, eradicate extreme poverty for all people everywhere, currently measured as people living on less than \$1.25 a day							
1.1.1	Percentage of population living below the poverty line	ос	NITI Aayog (Tendulkar Committee Estimates, 2013)	Non- periodic	All Departments	P&C (DE&S)		
1.a	Ensure significant mobilization of re cooperation, in order to provide ad developed countries, to implement	lequate and pi	redictable means	s for developing	countries, in part			
1.a.1.s	Proportion of expenditure made under Goal 1 of SDG Budget to total state government expenditure	OP	State Budget	Annual	Finance	All Departments		
1.b	Create sound policy frameworks at the national, regional and international levels, based on pro-poor and gender-sensitive development strategies, to support accelerated investment in poverty eradication actions							
1.b.1	Proportion of expenditure made under Gender Budget to total state government expenditure	ОР	State Budget	Annual	Finance W&CD	All Departments		

Promote sustained, inclusive and sustainable economic growth, full and productive employment and decent work for all



Target/ Indicator No.	OSIF Indicator	Type of Indicator	Data Source	Periodicity	Lead Department(s)	Aligned Department(s)	
8.1	Sustain per capita economic growth in accordance with national circumstances and, in particular, at least 7 percent gross domestic product growth per annum in the least developed countries						
8.1.1	Annual growth rate of Gross State Domestic Product (GSDP) (adjusted to price changes) per capita	ос	State Income Division – DE&S	Annual	All Departments	P&C (DE&S)	
8.2	Achieve higher levels of economic processing including through a focus on high value.	•		•	cal upgrading ar	d innovation,	
8.2.1	Annual growth rate of Gross State Domestic Product (GSDP) per employed person	ос	State Income Division – DE&S	Annual	All Departments	P&C (DE&S)	
8.2.4.s	Annual growth in services sector	ос	State Income Division – DE&S	Annual	All Departments	P&C (DE&S)	

8.3	Promote development-oriented policies that support productive activities, decent job creation, entrepreneurship, creativity and innovation, and encourage the formalization and growth of micro-small- and medium-sized enterprises, including through access to financial services					
8.3.1	Percentage of workers engaged in informal sector (proprietary and partnership) enterprises among workers engaged in non-agriculture sector	oc	Periodic Labour Force Survey (PLFS)	Annual	L&ESI All Departments	P&C (DE&S)
8.5	By 2030, achieve full and productive employment and decent work for all women and men, including for young people and persons with disabilities, and equal pay for work of equal value					
8.5.1	Unemployment rate	ос	Periodic Labour Force Survey (PLFS)	Annual	All Departments	P&C (DE&S)
8.5.2	Worker Population Ratio (WPR) among male and female	ОС	Periodic Labour Force Survey (PLFS)	Annual	All Departments	P&C (DE&S)
8.6	By 2020, substantially reduce the proportion of youth not in employment, education or training					
8.6.1	Unemployment rate for youth (15-29 years)	ос	Periodic Labour Force Survey (PLFS)	Annual	All Departments	P&C (DE&S)

Build resilient infrastructure, promote inclusive and sustainable industrialization and foster innovation



Target/ Indicator No.	OSIF Indicator	Type of Indicator	Data Source	Periodicity	Lead Department(s)	Aligned Department(s)
9.1	Develop quality, reliable, sustainab infrastructure, to support economic equitable access for all					
9.1.1	Percentage of habitations connected with Pradhan Mantri Gram Sadak Yojana (PMGSY) road against target	ос	PMGSY- Scheme Data	Annual	RD	
9.5	Enhance scientific research, upgrade the technological capabilities of industrial sectors in all countries, in particular developing countries, including, by 2030, encouraging innovation and substantially increasing the number of research and development workers per 1 million people and public and private research and development spending					
9.5.3	Number of patents granted per 1,00,000 population	ос	Department Data	Annual	S&T Industries MSME HT&H SD&TE All Departments	
9.a	Facilitate sustainable and resilient infrastructure development in developing countries through enhanced financial, technological, and technical support to African countries, least developed countries, landlocked developing countries and small island developing States					
9.a.1.s	Percentage of capital outlay on infrastructure development to total state government expenditure	ОР	State Budget	Annual	Finance All Departments	

Target/ Indicator No.	OSIF Indicator	Type of Indicator	Data Source	Periodicity	Lead Department(s)	Aligned Department(s)
9.b	Support domestic technology development, research and innovation in developing countries, including by ensuring a conducive policy environment for, inter alia, industrial diversification and value addition to commodities					
9.b.1.s	Percentage of Micro, Small & Medium Enterprises (MSMEs) assisted/ incentivised for diversification, modernization and bringing-in new technology	ОР	Department Data	Annual	MSME All Departments	

Reduce inequality within and among countries



Target/ Indicator No.	OSIF Indicator	Type of Indicator	Data Source	Periodicity	Lead Department(s)	Aligned Department(s)
10.1	By 2030, progressively achieve and rate higher than the national avera		e growth of the l	pottom 40 per ce	ent of the popula	tion at a
10.1.1	Growth rate of household expenditure per capita among the bottom 40 percent of the population	ос	National Sample Survey- Monthly Per Capita Consumer Expenditure (NSS- MPCE)	Non- Periodic	All Departments	P&C (DE&S)
10.1.2.s	Palma ratio of household expenditure	ос	National Sample Survey- Monthly Per Capita Consumer Expenditure (NSS- MPCE)	Non- Periodic	All Departments	P&C (DE&S)
10.3	Ensure equal opportunity and redu policies and practices and promoti	•				ory laws,
10.3.1	Unemployment rate among SCs and STs	ос	Periodic Labour Force Survey (PLFS)	Annual	All Departments	ST&SC Devt. P&C (DE&S)
10.4	Adopt policies, especially fiscal, wage and social protection policies, and progressively achieve greater equality					
10.4.1.s	Percentage of expenditure incurred for the welfare of SCs and STs	ОР	State Budget	Annual	ST&SC Devt. Finance All Departments	

Ensure sustainable consumption and production patterns



Target/ Indicator No.	OSIF Indicator	Type of Indicator	Data Source	Periodicity	Lead Department(s)	Aligned Department(s)
12.7	Promote public procurement practices that are sustainable, in accordance with national policies and priorities					
12.7.1.s	Percentage of annual value of goods and services procured by state government departments/ agencies from Micro, Small & Medium Enterprises (MSMEs) located in the state	ОР	Department Data	Annual	MSME	All Departments

Promote peaceful and inclusive societies for sustainable development, provide access to justice for all and build effective, accountable and inclusive institutions at all levels





Target/ Indicator No.	OSIF Indicator	Type of Indicator	Data Source	Periodicity	Lead Department(s)	Aligned Department(s)	
16.6	Develop effective, accountable and	Develop effective, accountable and transparent institutions at all levels					
16.6.1.s	Percentage of services delivered end to end online against total services provided under Odisha Right to Public Services Act, 2012 etc.	oc	Odisha Right to Public Services Act (ORTPSA)/ Department Data	Real time	All Departments	GA&PG	
16.6.3.s	Percentage of services delivered against applications received within stipulated time frame under Odisha Right to Public Services Act, 2012 etc.	ос	Odisha Right to Public Services Act (ORTPSA)/ Department Data	Real time	All Departments	GA&PG	

Strengthen the means of implementation and revitalize the global partnership for sustainable Development



Target/ Indicator No.	OSIF Indicator	Type of Indicator	Data Source	Periodicity	Lead Department(s)	Aligned Department(s)
17.1	Strengthen domestic resource mobilization, including through international support to developing countries, to improve domestic capacity for tax and other revenue collection					
17.1.1	Total government revenue as a percentage of Gross State Domestic Product (GSDP)	ОР	State Income Division - DE&S / State Budget	Annual	Finance	All Departments







Planning & Convergence Department,
Government of Odisha